## SDI ZIPBOND UNIVERSAL ADHESIVE



## DEFENCE AGAINST CLINICAL VARIABILITY

Zipbond Universal is a single component fluoride releasing universal adhesive, compatible with self etch, selective etch and total etch techniques. In the presence of varied tooth structure and an abundance of restorative choices, Zipbond Universal achieves reproducible and reliable bond strengths.

### CONSISTENT BOND STRENGTHS

Zipbond Universal achieves successful bond strengths across dentine and enamel using self etch and total etch techniques.

Total etch is considered the best option for enamel only preparations<sup>2</sup>. Zipbond Universal has minimal fluctuation in bond strength using the total etch technique on enamel, demonstrating the ability to achieve predictable results in each use.

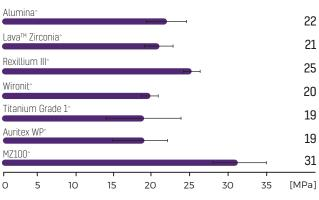
The heterogenous nature of dentine and variability in mineral and water content adds complexity to dentine bonding<sup>1</sup>. The carefully selected chemistry of Zipbond Universal overcomes the challenges associated with dentine bonding to provide strong and reproducible bond strengths in self etch and total etch techniques.

Select Zipbond Universal for consistent adhesion, predictable clinical outcomes and confidence in the interface between your patients tooth and restoration.

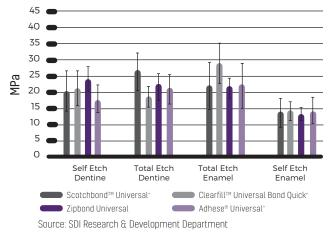
#### PREDICTABLE BOND STRENGTHS TO INDIRECT SUBSTRATES

Zipbond Universal achieves high bond strengths to composite, ceramic, porcelain and metal substrates. Bond strength across indirect substrates is comparable, highlighting reliable adhesion for these restorative situations. Use Zipbond Universal, together with your preferred indirect restorative material, with confidence.

#### SHEAR BOND STRENGTH



Source: SDI Research & Development Department



#### SHEAR BOND STRENGTH (MPa)



## PROPRIETARY COMBINATION OF ADHESIVE MONOMERS

Zipbond Universal contains two adhesive monomers that work in harmony to deliver a durable and robust bond. A proprietary combination of monomers, including the MDP monomer, makes adhesion effective on enamel, dentine and a range of indirect substrates.

The adhesive monomers contain hydrophilic and hydrophobic groups. Hydrophilic monomers quickly infiltrate into enamel and dentine tubules. Effective wettability is achieved as the adhesive spreads homogenously over the tooth surface, offering a complete seal of dentine tubules.



Upon curing, the hydrophobic monomers reduce the permeability of water to create a sound interface and strong interaction between tooth and substrate.

## HIGHLY AESTHETIC

### CONTROLLED HANDLING

Controlled handling, optimal film thickness and increased bond strength is achieved by the incorporation of inorganic fillers. Zipbond Universal is easy to apply in a homogenous thin layer. Indirect restorations can be seated with precision to deliver an unobstructed seal against the tooth. 5% inorganic fillers 8µm film thickness

## HIGHLY AESTHETIC

The adhesive is visible upon placement and virtually invisible on dentine after it is cured. It is ideal for use in aesthetic zones with bleach and translucent restorative materials.

### PLEASANT AROMA

Zipbond Universal is mild in its aroma to support your patients comfort during restorative procedures.

## FLUORIDE RELEASING

'The primary factor in the premature failure of moderate to large composite restorations is secondary decay at the margins of the restorations'<sup>3</sup>. Zipbond Universal is fluoride releasing to protect the tooth-restorative interface against demineralisation. An effective marginal seal that fights recurrent decay results in a longer lasting restoration.

### **KEY FEATURES**

Consistent bond strengths to dentine and enamel Proprietary combination of adhesive monomers Predictable bond strengths to indirect substrates Effective hybridisation Exceptional control Highly aesthetic Pleasant aroma Fluoride releasing Easy to follow application Convenient delivery

### **EFFECTIVE HYBRIDISATION**

The hybrid layer is the main bonding mechanism of adhesive agents<sup>1</sup>. The adhesive monomers in Zipbond Universal diffuse effectively and evenly into the tooth surface and hybridisation is continuous across the prepared cavity. Dentine tubules are completely sealed in both self etch and total etch techniques, minimising the risk of post-operative sensitivity for the patient.

#### DENTINE WITH ETCHING -TOTAL ETCH TECHNIQUE~

#### Aura Easy Zipbond Universal Hybrid Iayer (4.3 µm) Resin tags URB21 15KU x2,000 22mm URB21 15KU x2,000 22mm

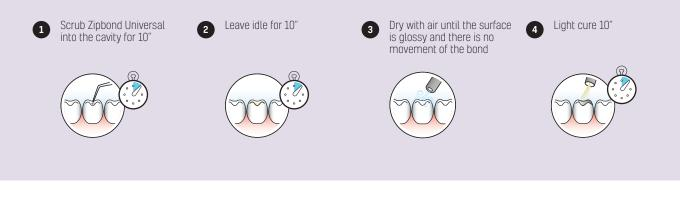
DENTINE WITHOUT ETCHING

- SELF ETCH TECHNIQUE~

~Independently tested by Unité de Recherches Biomatériaux Innovants et Interfaces (URB2i-EA 4462 Paris Descartes). Chairman : Dr Jean-Pierre ATTAL

## EASY TO FOLLOW APPLICATION

#### THE ADHESIVE DOES NOT NEED REFRIGERATION, FACILITATING EASE OF USE AND SPEED DURING THE DAY TO DAY OPERATION OF YOUR DENTAL CLINIC.



#### **CONVENIENT DELIVERY**

Zipbond Universal is available in a bottle. In the bottle delivery, drop size is sufficient and the adhesive extrudes easily with no mess.

330 DROPS PER BOTTLE

#### INDICATIONS FOR USE

#### **Direct Applications**

Light cured composite restorations	
Light cured compomers	

Cavity sealing prior to placement of indirect restorations

Composite repair of porcelain and hybrid ceramic restorations

Sealing exposed root surfaces which are causing hypersensitivity

Core build ups using light cure/dual cure composites

Protective varnish for glass ionomer (GI) filling

#### Indirect Applications

Cementation indirect restorations

The primary factor in the premature failure of moderate to large composite restorations is secondary decay at the margins of the restorations<sup>3</sup>

# **ORDER DETAILS**



Zipbond Universal Bottle 1 x Zipbond Universal 5ml Bottle 8100502

- ^ Scotchbond™ Universal, Clearfill™ Universal Bond Quick, Adhese® Universal, Alumina, Lava™ Zirconia, Rexillium III, Wironit, Titanium Grade 1 and MZ100 are not registered trademarks of SDI Limited.
- 1 Eshrak Sofan et al (2017), 'Classification review of dental adhesive systems: From the IV generation to the universal type', Annali Di Stomatologia.
- 2 Howard E Strassler et al (2018), 'Bonding Materials Reimagining Dental Bonding: predictable restorations for patients.
- 3 Paulette Spencer et al (2010), 'Adhesive/Dentin Inferface: The Weak Link in the Composite Restoration', NCBI.





MADE IN AUSTRALIA by SDI Limited Bayswater, Victoria 3153 Australia 1800 337 003 www.sdi.com.au

AUSTRIA 00800 0225 5734 BRAZIL 0800 770 1735 FRANCE 00800 0225 5734 **GERMANY** 0800 100 5759 **ITALY** 00800 0225 5734



NEW ZEALAND 0800 808 855 **SPAIN** 00800 0225 5734 UNITED KINGDOM 00800 0225 5734 USA & CANADA 1 800 228 5166