



CELEBRATING THE 50TH ANNIVERSARY OF SDI



LUNA FLOW

Luna Flow is a new extra strong flowable composite that is available in two viscosities.

With a blend of fillers in different ultrafine sizes to optimize handling, mechanical and optical properties, Luna Flow offers high radiopacity, control over the application, easy and accurate shade matching with colour stability, excellent strength and wear resistance.

Such properties make Luna Flow a fantastic universal option for liner; base; provisional or restoration repairing; and Class V; amongst other indications.

** "Amazing product! It is so easy to apply. Luna Flow is perfect, especially the low viscosity. I love it."

■ DR GERARD MELKI - CANADA



>> "Luna Flow reflects SDI's successful efforts in improving dental materials."

DR MARIO GONZALLEZ BONILLA - SPAIN



RESTORATIONS WITH LUNA FLOW COMBINED WITH LUNA 2





Images courtesy of Dr Fay Goldstep & George Freedman - Canada





Images courtesy of Dr Jose Amengual Lorenzo - Spain

"SDI products make daily practice faster and more profitable, allowing dentists to save working time and obtain great results. SDI composites have excellent handling, fantastic finish and natural shine."

PROF DR MARCO AURELIO CHAVES - BRAZIL







Images courtesy of Dr Bill Gergis, Founder of Biomimetic Aesthetic Dentistry - Australia

FLOWS AND STAYS PERFECTLY

Luna Flow is available in two viscosities to suit your clinical needs.

Use Luna Flow for superior handling and maximum control during application. This beautiful composite flows on demand, holds its shape and does not string.

For clinicians who prefer more flow, use Luna Flow LV - a low viscosity option.



~At 40 seconds

RESTORATION WITH LUNA FLOW








Images courtesy of Dr Carla Cohn, Canada

NATURAL TOOTH-LIKE PROPERTIES ACROSS ALL LIGHT

Using the Logical Shade Matching Technology with chameleon effect, Luna Flow shades were developed prioritising value (lightness), while pigments were arranged in a logically increasing way, for a simpler and faster match to the Vita Classical Shade Guide®.

The Luna Flow Chameleon Effect and the innovative Shade Matching Technology mimics the natural properties of teeth across all light sources. Your patients will enjoy lifelike translucency, opalescence, and fluorescence.



Translucency in different thicknesses of Luna Flow shade A2





HIGH COMPRESSIVE STRENGTH 421 MPa

Luna Flow offers an exceptionally high compressive strength of 421 MPa. As most mastication forces are compressive in nature, Luna Flow is well suited for use in posterior restorations to support the occlusal loads.



HIGH FLEXURAL STRENGTH 128 MPa

Luna Flow withstands masticatory forces in a similar way to dentine. Luna Flow is ideal for Class V cavities, where flexibility is important to ensure longevity of the restoration and satisfaction of the patient.



OUTSTANDING RADIOPACITY 265% AI

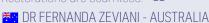
Luna Flow has impressive radiopacity (265%), providing a significant contrast to natural dentine/enamel [100%/170%]. This contrast aids faster and more precise diagnosis

RESTORATIONS WITH LUNA FLOW COMBINED WITH LUNA 2





>> "Shade matching and handling of Restorations are seamless."






Images courtesy Dr Teo Vaca - Spain



POLISHING FOR PERFECTION

The Luna Flow filler formulation is primed for excellent polishing results, wear resistance and longevity.





and polishing



SEM after finishing and polishing

SOURCE: Independently tested by Unité de Recherches Biomatériaux Innovants et Interfaces (URB2i-EA 4462 Paris Descartes). Chairman : Dr Jean-Pierre Attal.

INSTRUCTIONS

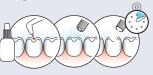
Etch tooth surface with Super Etch 37% phosphoric acid for 10 seconds



Wash thoroughly, remove excess water and keep moist







Place Luna Flow in increments of 2mm or less, light-cure for 20 seconds, finish and polish



ORDER DETAILS



LUNA FLOW INTRO KIT SYRINGES

20 x disposable tips 20 gauge (1 bag of 20)
2 x LUNA FLOW syringe A2
2 x LUNA FLOW syringe A3



LUNA FLOW SYRINGE 2G REFILLS

EGILITI EGIL GITAINGE EGILETIEEG	
LUNA FLOW Syr A1 - Vita®	8566101
LUNA FLOW Syr A2 - Vita®	8566102
LUNA FLOW Syr A3 - Vita®	8566103
LUNA FLOW Syr A3.5 - Vita®	8566104
LUNA FLOW Syr B1 - Vita®	8566106
LUNA FLOW Syr B2 - Vita®	8566107
LUNA FLOW Syr C2 - Vita®	8566110
LUNA FLOW Syr Opaque OA2:	8566115
opaquer with A2 shade	
LUNA FLOW Syr Opaque 0A3:	8566116
opaquer with A3 shade	
LUNA FLOW Syr I - Incisal: more	8566118
translucent, equivalent to enamel	
LUNA FLOW Syr XB - Extra Bleach	8566121
shade: equivalent to 0M2 Vita®	
LUNA FLOW Syr 2XB - 2x Extra	8566122
Bleach shade: equivalent to	
OM1 Vita®	



LUNA FLOW LV INTRO KIT SYRINGES

20 x disposable tips 20 gauge [1 bag of 20]
2 x LUNA FLOW LV syringe A2
2 x LUNA FLOW LV syringe A3



LUNA FLOW LV SYRINGE 2G REFILLS

LUNA FLOW LV Syr A1 - Vita®	8566201
LUNA FLOW LV Syr A2 - Vita®	8566202
LUNA FLOW LV Syr A3 - Vita®	8566203
LUNA FLOW LV Syr A3.5 - Vita®	8566204
LUNA FLOW LV Syr B1 - Vita®	8566206
LUNA FLOW LV Syr B2 - Vita®	8566207
LUNA FLOW LV Syr C2 - Vita®	8566210
LUNA FLOW LV Syr Opaque OA2:	8566215
opaquer with A2 shade	
LUNA FLOW LV Syr Opaque OA3:	8566216
opaquer with A3 shade	
LUNA FLOW LV Syr I - Incisal: more	8566218
translucent, equivalent to enamel	
LUNA FLOW LV Syr XB - Extra Bleach	8566221
shade: equivalent to OM2 Vita®	
LUNA FLOW LV Syr 2XB - 2x Extra	8566222
Bleach shade: equivalent to	
OM1 Vita®	

LUNA FLOW BULK KITS SYRINGES

	5 x 2g syringe LUNA FLOW 20 x applicator tips (1 bag of 20)
8566130	LUNA FLOW BULK KIT A1 Equivalent to Vita® A1
8566131	LUNA FLOW BULK KIT A2 Equivalent to Vita® A2
8566132	LUNA FLOW BULK KIT A3 Equivalent to Vita® A3

LUNA FLOW LV BULK KITS SYRINGES

5 x 2g syringe LUNA FLOW LV 20 x applicator tips (1 bags of 20)	
LUNA FLOW LV BULK KIT A1 Equivalent to Vita® A1	8566230
LUNA FLOW LV BULK KIT A2 Equivalent to Vita® A2	8566231
LUNA FLOW LV BULK KIT A3 Equivalent to Vita® A3	8566232

CLINICAL TIPS

XB and 2XB Bleach shades are excellent for use in restorations after tooth whitening treatment with Pola (SDI Limited), and also on milky white teeth.



Luna flow can be used with Zipbond Universal (SDI Limited) - a single component fluoride-releasing universal adhesive, with excellent handling and desensitizing effect.



VIEW A LUNA FLOW RESTORATION

Scan the OR code below





YOUR **OUR** SMILE. **VISION.**



(€ 0297



MADE IN AUSTRALIA by SDI Limited Bayswater, Victoria 3153 Australia www.sdi.com.au **AUSTRALIA** 1800 337 003 **AUSTRIA** 00800 0225 5734 **BRAZIL** 0800 770 1735 **FRANCE** 00800 0225 5734 **GERMANY** 0800 100 5759

ITALY 00800 0225 5734

NEW ZEALAND 0800 808 855

SPAIN 00800 0225 5734

UNITED KINGDOM 00800 0225 5734

USA & CANADA 1 800 228 5166